
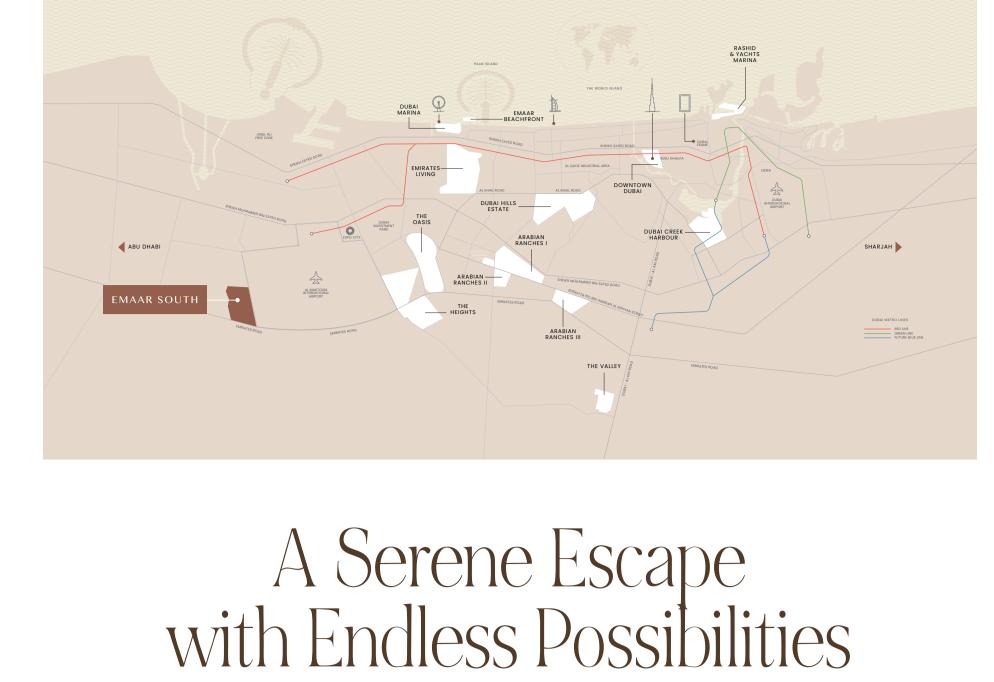
GOLF EDGE

EMAAR SOUTH



EMAAR SOUTH Emaar South is a thriving community where modern living meets natural tranquillity. With green parks, family-friendly amenities, and seamless connections to Dubai's key landmarks, it's a place where ambitions grow and families flourish.

where ambitions grow and families flourish.



lush fairways, and golf courses, each home at Golf Edge blends naturally with its surroundings. It isn't just a home—it's where aspirations flourish, and possibilities are limitless.

Step into a retreat that exudes the calm of an exclusive sanctuary. Surrounded by green hills,

GOLF EDGE

LAUNCHED PROJECTS

1 GOLF LANE 2 FAIRWAY VILLAS 1
3 FAIRWAY VILLAS 2 4 FAIRWAY VILLAS 3
5 GOLF LINKS 6 GOLF VIEWS

FACILITIES

2-Bedroom

3-Bedroom

8th Instalment

100% Construction Completion

Lush gardens and pool

Kids' play area and jogging track

8 EXPO GOLF VILLAS 1

14 URBANA I

16 URBANA III

18 GREENWAY 2

9 EXPO GOLF VILLAS 2 10 EXPO GOLF VILLAS 3

11 EXPO GOLF VILLAS 4 12 EXPO GOLF VILLAS 5

13 EXPO GOLF VILLAS 6

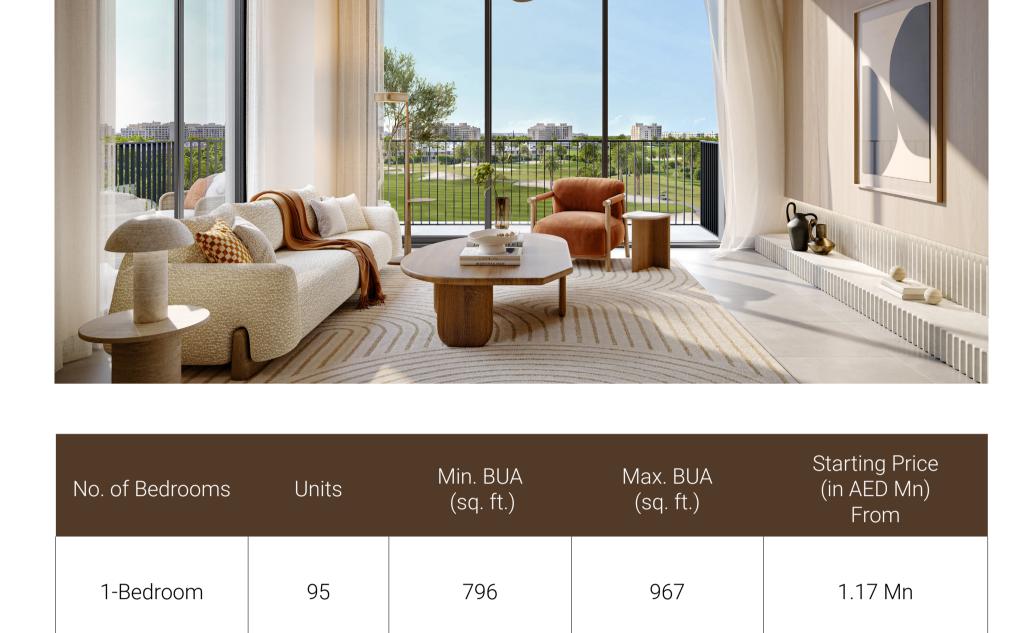
15 URBANA II

17 GREENWAY 1

19 GREENRIDGE



Residential Units



1,181

1,641

26

1,409

2,987

1.73 Mn

2.50 Mn

3-Bedroom Townhouse	5	2,965	2,987	4.75 Mn



20%

Live, Play & Thrive by the Greens

Feb 2029

Yoga deck and outdoor gym

Barbeque spaces with panoramic views

1-Bedroom

Typical Apartment Floorplan



AUNDRY 0.92 x 0.82m BATHROOM 2.77 x 2.27m FOYER 2.20 x 1.37m KITCHEN / DINING 4.30 x 3.07m

3-Bedroom

Typical Apartment Floorplan

TERRACE

BEDROOM

BEDROOM 4.07 x 3.34m

WALK-IN

MASTER

BATH.

BEDROOM

3.77 x 3.34m

CORRIDOR 5.25 x 1.17m

2-Bedroom

Typical Apartment Floorplan

MASTER

BEDROOM

4.07 x 3.34 m

WALK-IN WARDROBE 1.79 x 1.50m

MASTER BATH.

3.22 x 2.27m

TERRACE

LIVING 4.77 x 4.00m TERRACE 12.73 x 2.60m

LIVING 4.62 x 4.01m

CORRODOR 980 x 1.77m NITCHEN IONING 428 x 3.66m 25 x 2.27m 3-Bedroom

Typical Townhouse Floorplan

BEDROOM



EMAAR